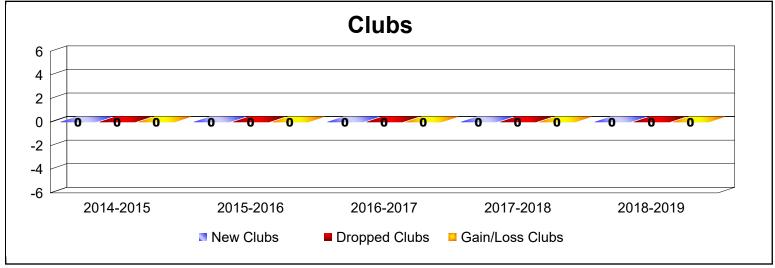
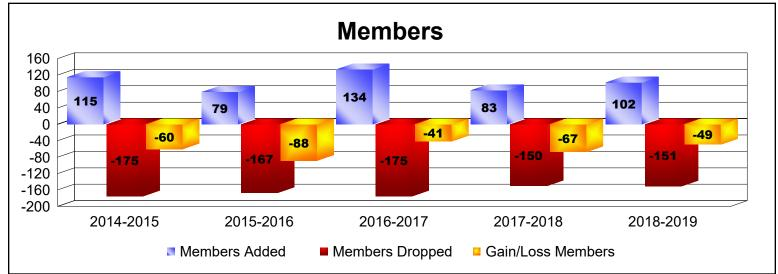
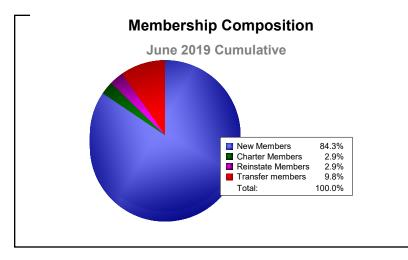
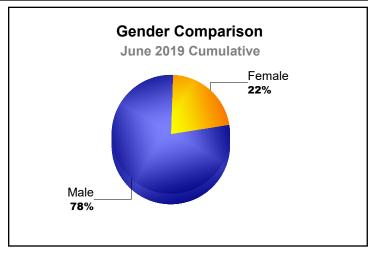
District 101 M As of June 2019 Cumulative

| Year | New Clubs | Dropped Clubs | Gain/ Loss Clubs | New Members | Charter Members | Reinstate Members | Transfer Members | Total Member Added | Total Members Dropped | Gain/ Loss Members |
|-----------|--------------|------------------|------------------------|----------------|--------------------|----------------------|---------------------|--------------------------|-----------------------------|--------------------------|
| 2014-2015 | 0 | 0 | 0 | 107 | 0 | 2 | 6 | 115 | -175 | -60 |
| 2015-2016 | 0 | 0 | 0 | 75 | 1 | 1 | 2 | 79 | -167 | -88 |
| 2016-2017 | 0 | 0 | 0 | 101 | 1 | 1 | 31 | 134 | -175 | -41 |
| 2017-2018 | 0 | 0 | 0 | 70 | 1 | 4 | 8 | 83 | -150 | -67 |
| 2018-2019 | 0 | 0 | 0 | 86 | 3 | 3 | 10 | 102 | -151 | -49 |
| Average | 0 | 0 | 0 | 88 | 1 | 2 | 11 | 103 | -164 | -61 |









MBR0065 Page 1 of 1 10/23/2019 1:29:21PM